
INZ 1012



Student Visa/Permit **Application**

for a temporary stay in New Zealand



Use the guide to help you complete the application form

Please read the Student Visa/Permit Guide (INZ 1013) before you complete this application form. The guide will help you decide which visa or permit you should apply for and contains helpful information about how to complete the application form.

The guide also gives detailed information about the evidence and documents you need to send.

When you have completed the form, please use the checklist at the end to make sure you have sent all the documents and information we need.

We will process your application only when we receive all the information and documents we need. If you do not send all the required information, we will return your application.

Your partner or other family members cannot apply on this application form. They must lodge separate applications for the type of visa or permit they need.

Immigration Advisers Licensing Act 2007

Under the Immigration Advisers Licensing Act 2007, anyone giving immigration advice will have to be licensed (unless they are exempt). From 4 May 2009, all immigration advisers working in New Zealand must be licensed. From 4 May 2010, all immigration advisers, whether working onshore or offshore, must be licensed. It is an offence to provide immigration advice without holding a licence from these dates. If your immigration adviser is not licensed when they should be, Immigration New Zealand will return your application.

For more information and to view the Register of licensed advisers, go to the Immigration Advisers Authority website www.iaa.govt.nz, email info@iaa.govt.nz or write to them at PO Box 6222, Wellesley Street, Auckland 1141, New Zealand.


When filling in this form, please print clearly in English using CAPITAL LETTERS.

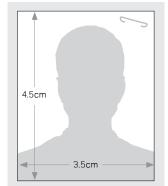
Section A Personal details

All applicants must complete this section.

For more information about the questions in this section see 'Completing Section A: Personal details' in the Student Visa/Permit Guide.

Attach one passport-size photograph of yourself here. The photograph must be less than six months old. Write your full name on the back of the photograph.





Preferred title Mr Mrs Ms Miss Dr other (please specify)

Other names you are known by or have ever been known by



A4	Your name in ethnic script
A5	Gender Male Female A6 Date of birth DIDIMIMICYIYIY
A7	Town/city of birth
	Country of birth
8A	Passport number Expiry date
	Country
A9	Country of citizenship
A10	Other citizenships you hold
A11	Partnership status Married/in civil union Never married/never in civil union Partner Separated Engaged Widowed Divorced
Se	ection B Contact details
All a	applicants must complete this section.
0	For more information on the questions in this section see 'Completing Section B: Contact details' in the Student Visa/Permit Guide.
B1	Your residential address and telephone number in your home country
	Address
	Telephone (daytime) Telephone (evening)
	Fax Email
B2	Your New Zealand residential address and telephone number (if you are already in New Zealand)
DL	Address Address
	Addi 655
	Telephone (daytime) Telephone (evening)
	Fax Email Email
B3	Name and address for communication about this application.
	Same as address at B1, or Same as address at B2, or Other.
	Family/last name Given/first name(s)
	Company name (if applicable) and address
	Company hame (ii applicable) and additess
	Telephone (daytime) Telephone (evening)
	Fax Email

B4	Do you auth	Do you authorise the person stated at 🖪 to act on your behalf? 🔲 Yes 🔲 No									
B5	Have you re	eceived in	mmigrati	on advice	on this application?)					
	Yes Please	e make sur	e that your	immigration	n adviser completes Sect	ion M: Imn	nigration adviser's details. G	to to B6			
	No Go to	B7 .									
В6	Immigration	n adviser	referenc	ce code fo	or online enquiries		This is n	ot the adviser's licence number.			
B7	Would you li		email yo	u instruct	cions for registering	to che	ck online how your app	olication is progressing?			
B8	Names and addresses of friends, relatives, or contacts you have in New Zealand (if applicable)										
	Name						Relationship				
	Address										
	Nama					•••••	Relationship				
	Name 										
	Address L										
В9	·				ng self-employment						
	Date from (D	DD/MM/YY)	Date to ([DD/MM/YY]	Name of employe	r	Location	Type of work/occupation/job title			
	/	/	/	/							
	/	/	/	/							
	/	/	/	/							
	/	/	/	/							
	/	/	/	/							
Co	etion C	Vous be	alth.								
56	ection C	Your he	eaith								
All a	pplicants mu	ust com	olete this	section.							
0	For more info	rmation at	out the qu	estions in t	his section, see 'Complet	ing Section	on C: Your health' in the <i>Stu</i>	dent Visa/Permit Guide.			
C1	Do you have	e pulmon	ary tube	rculosis (TB)? Yes Provide d	letails [No				
		·	,		•						
C2	•	-		_	requires, or may rec	quire, on	e of the following durir	ng your stay in New Zealand?			
	Renal dialHospital d	-	☐ Yes☐ Yes	∐ No □ No							
	Residenti		Yes	□No							
			_	_	e-in facilities for the aged o	or for peo	ple with physical, sensory, int	cellectual, or psychiatric disabilities.			
C3	If you have	answere	d Yes to	any of th	e questions in 🕰 , pl	lease pr	ovide details				
C4	Λ no	anc=±0	□ v _a =								
	Are you pre	gnant!	□ res	NO							

Ме	dical certificates you must provide
C 5	Do you intend to study in New Zealand for less than six months? If you are in New Zealand, this includes time you have already spent here. Yes. You do not need to provide a medical certificate. Go to Ct1. No. Go to Ct3.
C6	Have you submitted a medical certificate with another Immigration New Zealand application? Yes. Provide details then go to C7 No. Go to C8.
	Type of application Date of application Date of application
C7	Was the medical certificate completed and dated by a Medical Practitioner within the last 24 months? Yes. You do not need to provide a further medical certificate now. We will tell you if we need any further information, such as tests, reports, or a new medical certificate.
	No. Go to C8.
C8	How long do you intend to stay in New Zealand? If you are in New Zealand, this includes time you have already spent here.
	More than six months but not more than 12 months. Go to C9.
	More than 12 months. You must provide a Medical and Chest X-ray Certificate (INZ 1007). Go to CL.
C9	See the list 'Countries, areas, and territories with a low incidence of tuberculosis' in 'Completing Section C: Your health' of the <i>Student Visa/Permit Guide</i> . Please tick one of the options below.
	I am from a place that is on the list. Go to C10. I am from a place that is not on the list. Write the name of the place below. You must provide a completed Temporary Entry X-Ray Certificate (INZ 1096) with your application. Go to C11. Name of country, area or territory
C10	Please tick one of the options below.
	☐ I have not spent three months or more in the past five years in a place that is not on the list. You do not have to provide a medical certificate at this stage. Go to C11. ☐ I have spent three months or more in the past five years in a place that is not on the list. Provide details
	You must provide a completed <i>Temporary Entry X-Ray Certificate (INZ 1096)</i> with your application. <i>Go to</i>
C11	Please tick one of the options below.
CII	I do not have to provide a medical certificate at this stage.
	☐ I attach a Temporary Entry X-ray Certificate (INZ 1096).
	☐ I attach a Medical and Chest X-ray Certificate (INZ 1007).
	Note that children under the age of 11 years and pregnant women are not required to have an X-ray, unless a special report is needed.
Se	ection D Your character
	applicants must complete this section. Note: if your application is declined for character reasons, Immigration In Zealand may place a notation in your passport indicating that you applied for a visa for New Zealand.
D1	Have you been: convicted Yes No charged Yes No under investigation Yes No for any offence(s) against the law in any country? Have you been: deported from Yes No excluded (refused entry) from Yes No refused a visa by Yes No removed from Yes No
	any country?

ce cer	tificates you must provide
-	intend to study in New Zealand for 24 months or longer? If you are in New Zealand, this includes time you Iready spent here.
Yes	Go to D4.
☐ No.	You do not need to provide any police certificates at this stage. Go to Section E: Your visa or permit.
Are yo	u 17 years or over?
Yes	Go to D5.
☐ No.	You do not need to provide evidence about your character. Go to Section E: Your visa or permit.
	ou sent a police certificate to Immigration New Zealand that was issued within the last six months? Provide details No. Go to 106.
	e of application Date of application
	will tell you if we need any further information about your character. Go to Section E: Your visa or permit.
	ust provide evidence about your character. Please tick to confirm what evidence you have provided.
	we attached police certificates from my country or countries of citizenship, and
	ve attached police certificates from all countries I have lived in for five years or more since the age of 1
If you l	nave not provided all of the police certificates required, please explain why.
ii you i	iave not provided all of the police certificates required, please explain why.
1	
ction	Your visa or permit
	Your visa or permit ts must complete this section.
plican	ts must complete this section.
pplican For mon	
pplican For more Please of you	ts must complete this section. The information about the questions in this section, see 'Completing Section E: Your visa or permit' in the Student Visa/Permit Guident visa or permit' in the Student Visa/Permit Guident visa or permit you are applying for and provide the dates.
Please of you	ts must complete this section. The information about the questions in this section, see 'Completing Section E: Your visa or permit' in the Student Visa/Permit Guide The tick one of the boxes below to show the type of visa or permit you are applying for and provide the date The arrival in New Zealand if applicable. It is a student visa
Please of you Date	ts must complete this section. The information about the questions in this section, see 'Completing Section E: Your visa or permit' in the Student Visa/Permit Guident vick one of the boxes below to show the type of visa or permit you are applying for and provide the date of arrival in New Zealand if applicable.
Please of you App Date	ts must complete this section. The information about the questions in this section, see 'Completing Section E: Your visa or permit' in the Student Visa/Permit Guident visa on the boxes below to show the type of visa or permit you are applying for and provide the date of arrival in New Zealand if applicable. Ilying for a student visa You will enter New Zealand
Please of you App Date App	tick one of the boxes below to show the type of visa or permit you are applying for and provide the date arrival in New Zealand if applicable. lying for a student visa you will enter New Zealand D D M M Y Y Y Y Y lying for a student permit lying for a limited purpose visa. List the reasons below.
Please of you App Date App Date	ts must complete this section. The information about the questions in this section, see 'Completing Section E: Your visa or permit' in the Student Visa/Permit Guident visa on the type of visa or permit you are applying for and provide the date of arrival in New Zealand if applicable. Ilying for a student visa You will enter New Zealand
For moi Please of you App Date App Date App	ts must complete this section. The information about the questions in this section, see 'Completing Section E: Your visa or permit' in the Student Visa/Permit Guide tick one of the boxes below to show the type of visa or permit you are applying for and provide the date arrival in New Zealand if applicable. Ilying for a student visa You will enter New Zealand The provide the date of the boxes below to show the type of visa or permit you are applying for and provide the date of the permit in the Student Visa or permit you are applying for and provide the date of the permit in the Student Visa or permit you are applying for and provide the date of the permit in the Student Visa Permit Guide The provide the Student Visa or permit you are applying for and provide the date of the permit Visa or permit you are applying for and provide the date of the permit Visa or
Please of you App Date Date	ts must complete this section. The information about the questions in this section, see 'Completing Section E: Your visa or permit' in the Student Visa/Permit Guident Visa or permit you are applying for and provide the date or arrival in New Zealand if applicable. Ilying for a student visa You will enter New Zealand D D M M Y Y Y Y
Please of you App Date Date	ts must complete this section. The information about the questions in this section, see 'Completing Section E: Your visa or permit' in the Student Visa/Permit Guide tick one of the boxes below to show the type of visa or permit you are applying for and provide the date arrival in New Zealand if applicable. Ilying for a student visa You will enter New Zealand The provide the date of the boxes below to show the type of visa or permit you are applying for and provide the date of the permit in the Student Visa or permit you are applying for and provide the date of the permit in the Student Visa or permit you are applying for and provide the date of the permit in the Student Visa Permit Guide The provide the Student Visa or permit you are applying for and provide the date of the permit Visa or permit you are applying for and provide the date of the permit Visa or
Please of you App Date App Date I App If you a	ts must complete this section. The information about the questions in this section, see 'Completing Section E: Your visa or permit' in the Student Visa/Permit Guident visa or permit you are applying for and provide the date of arrival in New Zealand if applicable. Ilying for a student visa You will enter New Zealand The provide the date of the boxes below to show the type of visa or permit you are applying for and provide the date of arrival in New Zealand if applicable. Ilying for a student visa You will enter New Zealand The provide the date of the boxes below to show the type of visa or permit you are applying for a student permit in the Student Visa/Permit Guident or permit you are applying for a student visa or permit you are applying for and provide the date of the visa or permit you are applying for and provide the date of the visa or permit you are applying for and provide the date or permit you will enter New Zealand provide

Section F Your course of study		
applicants must complete this section, apar dependent children with domestic student s partners of work permit holders.		
For more information about the questions in this sec	ction, see 'Completing Section F: Your cours	se of study' in the Student Visa/Permit Guide.
When does your course start?	F2 When does yo	ur course finish?
Provide the date to which your course fee:	s have been paid. If you have a scho	plarship, provide the date your
scholarship ends		
Details of the course or courses you have	enrolled in	
Name of institution where you will be studying	Qualification you will be studying	Location of the institution in New Zealand where you will be studying
		New Zealand where you will be studying
ur offer of a place and the fees you h	ave paid	
☐ I have attached an offer of a place at a	New Zealand education or training	j institute.
Please tick one of the options below		
☐ I have attached evidence that I have pa	d the course fees.	
I have attached evidence that I am exen approved student exchange scheme, attac		
☐ I will provide evidence that I have paid the		
only available to applicants who have not completed, o who wish to change their course of study and/or educ		endorsed on their student visa or permit, and
If you already hold a student permit and yo		nt permit, you must provide additional
evidence. Please send photocopies, not ori	ginal documents.	L 1/1 L
☐ I have attached evidence of my previous	•	
☐ I have attached evidence of satisfactor☐ Not applicable.	y accendance and progress (prima	r y and secondar y students omyj.
Section G Financial support while yo	u are in New Zealand	
applicants must complete this section, apar		
dependent children with domestic student s	status	
people applying for a student visa or permit partners of New Zealand citizens and reside	-	=
For more information about the questions in this set the Student Visa/Permit Guide.	ction, see 'Completing Section G: Financial s	support while you are in New Zealand' in
Please tick the box or boxes that apply to	you.	
I have attached a completed Financial U	=	-
☐ I have attached copies (not originals) of		
	•	= ' '
accommodation, and repatriation from	a relative in New Zealand who is ei	
This option is for students from Tonga or Samoa o		
What arrangements have you made for ou	cwaru cravern om New Zealanu!	

Se	ction H	Your parent or legal gu	uardian	
com	plete this s	section and for more inform	legal guardian' in the <i>Student Visa/Pe</i> ation about the questions. If you do no Skills work permit or visa holders.	ermit Guide to find out if you have to ot have to complete this section, go to
H1	Name of le	egal guardian as shown in th	eir passport	
	Family/las			
	Given/firs	t name(s)		
H2	Other nam	nes your legal guardian is kno	own by	
НЗ	Gender	☐ Male ☐ Female	H4 Date of birth	
H5	Place of b	irth		
	Country o	f birth		
Н6	Passport	details		
	Number			
	Country			Expiry date
H7	Country o	f citizenship		1
H8	Other citiz	zenships your parent or lega	ıl guardian holds	
Н9	Relationsh	nip to you:	ther Legal guardian	
Doc	cuments v	ou must provide about	your parent or legal guardian	
H10	•	,	legal guardian cares for you in your ho	nme country? Yes No
H11	_	k one of the following: he treated as a domestic st	tudent because of my parent or legal g	uardian's immigration status
			my legal guardian	
			uardian and I have included evidence ab	out my legal guardian
	□ Not app			
Se	ction I	Dependent children of	Essential Skills work visa/perm	it holders
	-		ependent child of an Essential Skills w ection J: Partnership-based application	
l1	Please pro	ovide the following informati	on for your parent(s).	
	Name of	parent(s) as shown in passport	Date of birth of parent(s)	INZ client number for parent(s) (if known)
12	threshold	? Note: If both parents hold an Esse he minimum income threshold can be	of an Essential Skills work permit or vential Skills work permit/visa both salaries or wage found in the Student Visa/Permit Guide.	
13	certified cop		ary or wages earned by your parent(s)? ses equal to or higher than the minimum income t	

	r nartror	euppont	vour applicatio	nn?		
Does your partner support your application? Yes No Are you and your partner living in a genuine and stable partnership? Yes No Explain why you have answered No.						
Are you a	nd your pa	artner liv	ing in a genuin	e and stable partne	rship? 🔲 Yes 🔝 No <i>Explain wl</i>	ny you have answered No.
			et the minimur	·	the recognition of a partners	hip? Yes 🔲
Please tid	ck the box attached a	to confi	rm that you ha ed <i>Form for par</i>	ive attached the evi	dence we require. tnership-based temporary entr ng with my partner in a genuine	
tion K	Additic	nal det	tails			
No			unique identifier	, a a una tra 2		
□ No Have you □ No □ Yes. <i>Ple</i>	completed	d military	/ service in any	·	ates of your military service, your pos	ition and rank, the unit or
No Have you No Yes. Ple that you	completed	d military information nd your role	service in any	·	ates of your military service, your pos Unit name or number	ition and rank, the unit or Role
No Have you No Yes. Ple that you	completed ease provide i I served in, ar	d military information nd your role	r service in any n about your milita e within each unit.	ry service including the d		
No Have you No Yes. Ple that you	completed ease provide i I served in, ar	d military information nd your role	r service in any n about your milita e within each unit.	ry service including the d		
No Have you No Yes. Ple that you	completed ease provide i I served in, ar	d military information nd your role	r service in any n about your milita e within each unit.	ry service including the d		
No Have you No Yes. Ple that you	completed ease provide i I served in, ar	d military information nd your role	r service in any n about your milita e within each unit.	ry service including the d		
No Have you No Yes. Ple that you	completed ease provide i I served in, ar	d military information nd your role	r service in any n about your milita e within each unit.	ry service including the d		
No Have you No Yes. Ple that you Date from	completed ease provide in a served in, and (DD/MM/YY) / / / / / t any military	d military information nd your role Date to / / / / ary ident	y service in any n about your milital within each unit. (DD/MM/YY) / / / / / / city numbers your	ry service including the d Rank	Unit name or number	

K5 Have you been associated with any group or organisation that has used or promoted violence to further their air	ns?
Yes Describe how you were involved No	
K6 Have you ever committed or been involved in war crimes, crimes against humanity, and/or human rights abuses	?
Yes Describe how you were involved No	
Section L Declaration by applicant	
All applicants must complete this section.	
I have provided true and correct answers to the questions in this form.	
I agree to tell Immigration New Zealand about any changes to my circumstances that occur after making this application	
I agree to leave New Zealand before my permit expires. If I remain in New Zealand after my permit has expired, I may removed by Immigration New Zealand.	be
I agree that if I am not entitled to free health care in New Zealand, I will pay for any health care or medical assistant I may require in New Zealand.	е
I understand that if I have received immigration advice from an immigration adviser and if that immigration adviser is not licensed under the Immigration Advisers Licensing Act 2007 when they should be, Immigration New Zealand wi	
return my application. I authorise Immigration New Zealand to provide information about my health and my immigration status to any health	
service agency. I authorise any health service agency to provide information about my health to Immigration New Zeala	ınd.
I authorise Immigration New Zealand to make any necessary enquiries about information on this form so that they can make a decision on this application	1.
 make a decision on this application answer enquiries about my immigration status once my application has been decided. 	
I authorise any agency that holds information (including personal information) related to those matters to disclose	that
information to Immigration New Zealand.	
If I am granted a student permit with the condition that I am accompanied by a legal guardian, I agree to live with my legal guardian. I understand that my permit and the permit of my legal guardian may be withdrawn if I do not meet this condition.	
If I am granted a limited purpose permit, I agree that I will leave New Zealand on or before the expiry date of that permit. If I do not leave New Zealand, I may be immediately removed from New Zealand without the right of appeal.	
Signature of applicant	
Date Din Minimit in the contract of the contra	YIY
Note that a parent or guardian may sign on behalf of a child under 17 years.	
Section M Immigration adviser's details	
This section must be completed by the applicant's immigration adviser. If the applicant does not have an immigration adviser, this section does not have to be completed.	n
M1 Have you been lawfully present in New Zealand for more than 183 days in the last 12 months? Yes N	0
Tick the one option that applies to you.	ิ
☐ I am a licensed immigration adviser under the New Zealand Immigration Advisers Licensing Act 2007. Go to M.	ป
I am exempt from licensing under the New Zealand Immigration Advisers Licensing Act 2007. Go to M4	
☐ I am an unlicensed immigration adviser. Go to Section N: Declaration by person assisting the applicant.	
If you are unlicensed when you should be licensed under the Immigration Advisers Licensing Act 2007, Immigration New Zealand will return you client's application. It is an offence to provide immigration advice without holding a licence, unless you are exempt.	ır

	Licensed advisers. Please provide your licence details. Licence type								
, ,									
☐ full	provisional	limited. List conditions specified in the Register.							
Licence nur	mber 2 ₁ 0	Go to Section N: Declaration by person assisting the applicant							
M4 Exempt fro	om licensing. Tick one box	below to show why you are exempt from licensing.							
☐ I provide or for a	_	n informal or family context only, and I did not provide the advice systematically							
	ew Zealand member of Pa oyment agreement.	rliament or member of their staff and I provided immigration advice as part of							
	reign diplomat or consula								
	employee of the New Zeal nent agreement.	and public service and I provided immigration advice within the scope of my							
	wyer and I hold a current FNew Zealand.	practising certificate as a barrister or as a barrister and solicitor of the High							
is on the	- · · · · · · · · · · · · · · · · · · ·	s a volunteer for, a New Zealand community law centre where at least one lawyer nmunity law centre or is employed by or working as a volunteer for the community y.							
☐ I am emp	oloyed by, or I am working a	s a volunteer for, a New Zealand citizens advice bureau.							
•	ed immigration advice offs permits only.	shore in relation to applications or potential applications for student visas or							
Go to Sectio	on N: Declaration by person a	ssisting the applicant.							
Section N	Declaration by perso	n assisting the applicant							
the applicant by	providing immigration ac not have an immigration a	ed by the applicant's immigration adviser, or by any person who has assisted dvice, explaining, translating, or filling in the form for the applicant. If the dviser, and no one helped the applicant to fill in this form, this section does							
application. It is an oi For more information	ffence to provide immigration ac	ler the Immigration Advisers Licensing Act 2007, Immigration New Zealand will return your client's dvice without holding a licence. Is Authority website www.iaa.govt.nz, or email info@iaa.govt.nz or write to them at PO Box 6222,							
Name and addre	ss of person assisting ap	plicant. \square Same as address given at \square , or \square as below.							
Family/last name	е	Given/first name(s)							
Company name (if applicable) and address	i							
Telephone (dayti	me)	Telephone (evening)							
Fax		Email							

I understand that after the applicant has signed this form it is an offence for me to change or add further information, change any documents attached to the form, or attach any further documents to the form. However, if changes are needed, the person making the changes must state on the form what information or documents have been changed and give reasons for the changes.

I note that the maximum penalty for this offence is a fine of up to NZ\$100,000 and/or a term of imprisonment of up to seven years.

I certify that the applicant asked me to help them complete this form and any additional forms. I certify that the applicant agreed that the information provided was correct

before signing the declaration.
$\ \square$ I have assisted the applicant as an interpreter/
translator
I have assisted the applicant with filling in the form
I have assisted the applicant in another way. Please specify
☐ I have provided immigration advice (as defined in the Immigration Advisers Licensing Act 2007) and my details in Section L: Immigration adviser's details are correct.
Signature of person assisting
Date DIDUMINULALA

Section O Paying your application fee

Please see Immigration New Zealand's Fees Guide (INZ 1028).

See our website www.immigration.govt.nz/fees for more information about:

- · current fees
- · payment methods.

Your application fee	
Amount you are paying:	
Currency	
Application number (office use only)	
Preferred methods of payment	
We recommend that you use one of the following methof payment for better security and faster processing:	nods
☐ Bank cheque/bank draft Credit card* (choose one)	
☐ Mastercard ☐ Visa	
SWITCH card (UK only) SWITCH card issue number	
Name of cardholder	
Card number	
Expiry date D D M M J Y J Y J Y	
Signature of cardholder	
	1
Date D D M M J Y J Y J Y	_
Other methods of payment	
Personal cheque. Note that we will hold your application for 10 working days to allow the cheque to be cleared.	
Cash. Cash should not be sent through the mail for security reaso	ns.
We do not accept money orders.	
To be removed and securely destroyed after credit card transact processed	ion is
*Your CVC/CVV number is required if you are paying by electronic credit card and your application is being locat Immigration New Zealand's Bangkok branch or London	lged

If your application will be lodged in one of these three branches, please provide your CVC/CVV number here.

on the signature strip on the back of your credit card.

Note: your CVC/CVV number is the three-digit number found



About the information you provide

Deciding whether you are eligible for a visa or permit

Immigration New Zealand collects the information about you on this form to decide whether you are eligible for a student visa or permit or a limited purpose visa or permit. We may also use the information to contact you for research purposes or to advise you on immigration matters.

The address of Immigration New Zealand is PO Box 3705, Wellington, New Zealand. **This is not where your application should be sent**.

Collecting the information is authorised by the Immigration Act 1987 and the Immigration Regulations made under that Act. You do not have to provide the information, but if you do not we are likely to decline your application.

Deciding whether you are eligible to board a flight to New Zealand

The information we collect may also be used to determine whether you are allowed to board a flight to New Zealand. We will not share your personal information with airline check-in agents; however, we will send a boarding message to the airline check-in agent based on the information you have provided in this form.

Immigration New Zealand may also share the information you have provided with other government agencies that are entitled to it by law, or with other agencies (as you have agreed in the declaration).

If you come to New Zealand, you will be able to ask to see the information we hold about you and have any of it corrected if you think it is necessary.

Other documents we may need

Sometimes we may ask for additional documents or information so that we can consider it with this application.

Other documents you may wish to send

You may wish to send other documents or information so that we can consider it with this application. Please send photocopies only (not original documents), as these documents will not be returned to you. If we need to see an original document, you will be asked to produce it later.

For more information

If you have questions about completing the form:

- see our website www.immigration.govt.nz
- telephone our call centre on 0508 558 855 (within New Zealand)
- · contact one of Immigration New Zealand's offices.

Immigration New Zealand has offices in Apia, Bangkok, Beijing, Hong Kong, Jakarta, London, Moscow, New Delhi, Nuku'alofa, Shanghai, Singapore, Suva, Sydney, and Taipei, You can also contact New Zealand diplomatic and consular offices.

In New Zealand offices are located in Auckland, Henderson, Manukau, Hamilton, Palmerston North, Wellington, Christchurch, and Dunedin.

Аp	plication checklist							
OFFICE USE ONLY	Information and documents you must supply	CHECK LIST						
	I have completed and signed the application form.							
	I have provided my application fee.							
	I have attached my passport or travel							
	document (the original document). I have attached a recent passport-size							
	photograph.							
Additional information and documents you may								
need to supply								
Heal	th							
	I have provided evidence about my health.							
	I do not have to provide this evidence.							
Char	racter							
Ш	I have provided evidence about my character.							
	I do not have to provide this evidence.							
Cour	rse of study							
Ш	I have provided evidence of my enrolment.							
	I have provided evidence of my enrolment and evidence of my previous student	Ш						
	performance (applicants for further							
	student visa or permit only).							
	I do not have to provide this evidence.							
Fina	ncial support							
	I have provided evidence of how I will support							
Ш	myself financially while I am in New Zealand.							
	I do not have to provide this evidence.							
Pare	ent or legal guardian							
	I have provided evidence about my parent or legal guardian.							
	I do not have to provide this evidence.							
Dep	endent children of Essential Skills work visa/permit hold	lers						
	I have provided evidence that my parent(s)							
Ш	meets the minimum income threshold. as							
Evel	listed in Section I. lange scheme students only							
LACI	I attach evidence from the scheme							
	organiser that I have been accepted on to							
ш	an approved student exchange scheme.							
Part	nership-based applications only							
	I have attached a completed Form for							
	partners supporting partnership-based							
	temporary entry applications (INZ 1146).							
	I have attached copies (not originals) of	Ш						
	evidence that I am living with my partner in a genuine and stable partnership.							
	a genuine una scapie pai enersnip.							
Re	turning your documents							
	ase tick one of the following options							
	sh to collect my documents when ready. option is not available to applicants in New Zealand.)							
-	option is not available to applicants in New Zealand.							

newzealand.govt.nz

post at the address given at 🖼